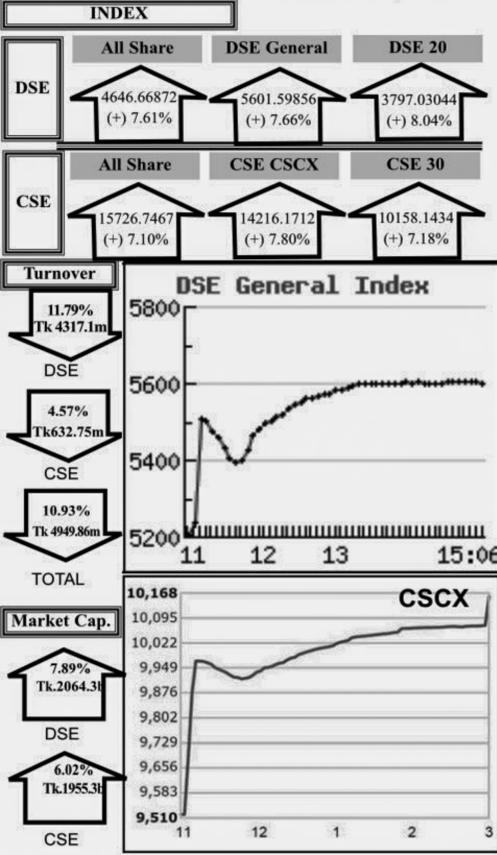


**Capital Market Highlights:**  
March 01, 2011



**Capital Gainers**

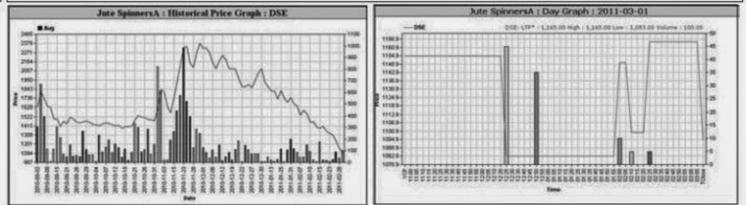
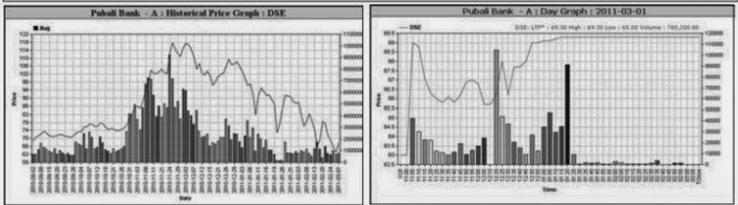
**Dhaka Stock Exchange**

Company	Price Chn. (%)		Price Scale				Turnover		BookV			
	Close	Avg.	Avg.	Close	DayHi	DayLo	Yr Hi	YrLo	M.Tk	Per S	EPS	PE
Pubali Bank -A	10.00	7.91	67.83	69.30	69.30	65.00	880.00	61.6	52.922	19.14	4.21	16.11
UCBL -A	10.00	7.48	73.98	74.80	74.80	69.90	3140.00	68.0	50.560	17.31	1.6	46.24
BEXTEX Ltd. -A	10.00	7.79	56.45	57.20	57.20	53.50	105.9	45.0	201.161	22.81	2	28.23
Fine Foods A	10.00	10.91	59.36	59.40	59.40	58.40	142.00	44.3	3.324	11.41	2.49	23.84
Premier Bank -A	10.00	7.43	45.70	46.20	46.20	44.50	600.00	41.8	23.835	14.42	3.73	12.25
Square Textile -A	9.99	7.45	153.43	155.20	155.20	148.00	260.00	96.0	4.789	46.37	3.21	47.80
Navana CNG-A	9.99	8.60	139.09	140.90	140.90	133.00	269.9	123.0	15.534	20.24	6.68	20.82
Metro Spinning -A	9.98	7.34	55.54	56.20	56.20	53.60	122.00	48.7	8.265	23.96	3.2	17.36
Ocean Containers-A	9.98	8.78	97.05	98.10	98.10	92.00	2254.00	88.1	5.289	40.91	3.39	28.63
Golden Son -A	9.97	8.39	67.47	68.40	68.40	65.00	135.00	58.0	55.901	24.7	1.08	62.47

**Capital Losers**

**Dhaka Stock Exchange**

Company	Price Chn. (%)		Price Scale				Turnover		BookV			
	Close	Avg.	Avg.	Close	DayHi	DayLo	Yr Hi	YrLo	M.Tk	Per S	EPS	PE
Jute SpinnersA	-5.22	-5.21	1094.61	1094.50	1165.00	1083.00	2540.00	1083.0	0.109	528.94	37.33	29.32
Chittagong Veg.-A	-4.98	-3.99	2270.27	2246.75	2300.00	2246.75	6699.00	281.3	3.483	114.28	18.88	125.57
Rahim Textile -A	-4.87	-4.77	1946.95	1945.00	1980.00	1942.50	3300.00	1031.0	0.380	769.62	11.5	169.30
Stylecraft -A	-3.61	-3.61	5200.00	5200.00	5200.00	5200.00	9724.8	3000.0	0.104	2211	133.6	38.92
Dhaka Ins. Ltd.-A	-2.03	-3.43	1954.13	1982.50	2020.00	1930.50	2880.00	700.0	9.087	301.86	57.57	33.94
BSC-A	-1.52	-2.86	2258.28	2289.50	2350.00	2210.00	4300.00	2210.0	0.463	1014.3	66.71	33.85
1st ICB M F -A	-1.03	-1.03	9699.00	9699.00	9790.00	9500.00	10900.00	7300.0	0.4853217	58	385.24	25.18
Delta Life Insu. -Z	-1.00	-1.00	29701.00	29701.00	29701.00	29701.00	815500.00	3.119	1893.97	385.32	77.08	
Monno Staffers -A	-0.43	-0.42	1991.65	1991.50	2049.00	1950.00	4250.00	896.0	0.199	93.25	18.82	51.30

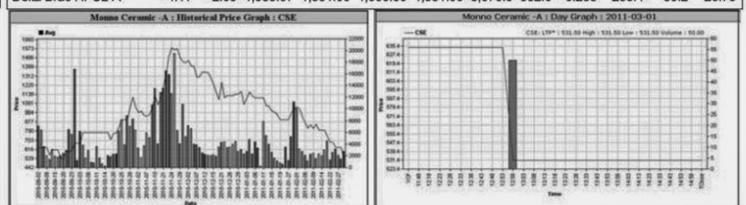
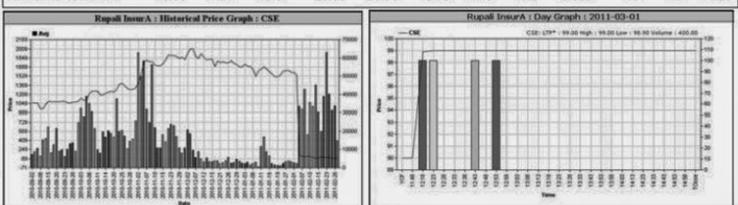


**Chittagong Stock Exchange**

Company	Price Chn. (%)		Price Scale				Turnover		BookV			
	Close	Avg.	Avg.	Close	DayHi	DayLo	Yr Hi	YrLo	M.Tk	Per S	EPS	PE
Rupali InsurA	10.00	10.04	98.98	99.00	99.00	98.90	2051.00	87.2	0.040	43.99	2.45	40.40
AMCL 2nd MF-A	9.98	8.82	133.50	135.00	135.00	126.25	188.00	120.3	0.394	100	0	-
Active Fine Chem.-N	9.98	8.80	59.08	59.50	59.50	56.20	181.00	53.0	3.427	0	0	-
Phoenix Insur -A	9.97	11.09	72.80	72.80	72.80	72.80	1750.00	65.0	0.029	20.1	2.48	29.35
Meghna Petroleum -A	9.95	9.70	167.38	168.00	168.00	157.10	320.7	6.0	1.205	26.53	8.25	20.29
BGIC -A	9.93	9.66	48.01	48.70	48.70	44.50	1105.00	42.0	2.717	36.29	1.84	26.09
Dhaka Bank -A	9.91	9.79	59.45	59.90	59.90	54.50	567.00	45.0	5.071	24.74	6.31	9.42
Prime Bank-A	9.90	9.67	57.48	57.70	57.70	56.40	1020.00	50.0	3.716	29.03	5.69	10.10
Jamuna Bank -A	9.89	9.31	38.41	38.90	38.90	37.50	580.00	33.0	4.443	17.85	4.13	9.30
PrimeFin. 1st MF-A	9.89	11.01	19.97	20.00	20.00	19.70	44.9	17.9	0.559	10	1.4	14.26

**Chittagong Stock Exchange**

Company	Price Chn. (%)		Price Scale				Turnover		BookV			
	Close	Avg.	Avg.	Close	DayHi	DayLo	Yr Hi	YrLo	M.Tk	Per S	EPS	PE
Monno Ceramic -A	-16.17	-16.17	531.50	531.50	531.50	531.50	1,645.00	401.0	0.027	173.8	2.37	224.26
Mithun Knitting -A	-14.04	-17.64	920.75	961.00	965.00	851.00	2,507.00	510.0	0.147	174.54	39.3	23.43
Rupali Life Insur.-A	-13.62	-13.62	2,035.00	2,035.00	2,090.00	2,000.00	3,990.00	1,710.00	0.407	312.48	37.54	54.21
Aramit -A	-8.71	-8.71	314.49	314.50	315.00	314.40	795.00	314.4	0.314	79.54	15.92	19.75
Apex Foods -A	-7.48	-7.47	711.00	711.00	711.00	711.00	1,530.00	711.0	0.007	704	15.01	47.37
Bangas -A	-6.25	-6.25	1,013.00	1,013.00	1,013.00	1,013.00	3,625.00	1,013.00	0.025	134.45	14.61	69.34
Central Insur -A	-5.68	-6.64	595.89	602.00	602.00	591.00	1,345.00	591.0	0.107	240.46	22.51	26.47
BSC-A	-5.00	-4.99	2,494.50	2,494.50	2,494.50	2,494.50	3,926.00	2,200.00	0.012	1014.3	66.71	37.39
Reckitt Benckiser -A	-4.12	-4.12	815.00	815.00	830.00	800.00	1,899.00	800.0	0.082	36.39	41.9	19.45
Delta Brac HFCL-A	-4.11	-2.09	1,583.67	1,551.00	1,600.00	1,551.00	3,070.00	532.0	0.238	238.4	59.2	26.75



**Turnover Leaders**

**Dhaka Stock Exchange**

Company	Vol. Share	Value (M.Tk.)	% of Total	Price Scale			C.Pts	BookV				
				Avg. Close	DayHi	DayLo						
LankaBangla Fin. -A	665501	231.876	5.37	20000	348.42	350.50	330.10	8.72	23.03	7.59	45.91	
BEXIMCO Ltd. -A	881480	222.396	5.15	20000	252.30	254.90	242.00	8.75	63.73	20.38	12.38	
BEXTEX Ltd. -A	3563317	201.161	4.66	20000	56.45	57.20	53.50	10.00	22.81	2	28.23	
Bay Leasing -A	100400	198.972	4.61	2000	1981.79	2002.00	2004.25	5.12	306.33	25.59	77.44	
People's Leasing-A	592700	135.290	3.13	25000	228.26	229.40	229.40	22.02	12.32	3.56	64.12	
Intl. Leasing-A	61088	129.110	2.99	2000	2113.51	2134.00	2050.00	4.99	206.85	46.87	45.09	
Titas Gas TDCLA	139920	100.224	2.32	3000	716.29	725.50	682.00	7.48	200.15	60.88	11.77	
Southeast Bank-A	244785	92.913	2.15	4900	379.57	384.00	384.00	6.01	247.38	45.2	8.40	
Grameenphone-A	611012	92.834	2.15	10000	151.93	153.80	147.70	9.94	27.07	7.93	19.16	
Union Capital -A	1406010	90.404	2.09	46600	64.30	65.60	59.70	9.88	22.21	7.77	8.28	
National Bank -A	463004	89.787	2.08	10000	193.92	194.30	190.00	9.84	11.91	3.56	54.47	
Prime Bank-A	1232290	71.096	1.65	32500	57.89	58.90	55.40	9.89	29.03	5.69	10.14	
UNITED AIR-B	1500540	65.114	1.51	33100	43.39	43.60	41.90	9.82	9.58	1.13	38.40	
Summit Power -A	613710	63.878	1.48	13500	104.08	105.30	105.30	98.00	9.92	15.66	2.35	44.29
Square Pharma -A	21188	63.335	1.47	200	2989.19	3017.25	2931.00	4.99	765.68	38.36	21.60	
Islami Bank BD -A	102688	61.839	1.43	900	602.20	612.25	612.75	7.41	262.88	45.92	13.11	
One Bank -A	78371	59.061	1.37	2000	753.61	758.75	737.00	7.43	262.88	45.92	13.11	
AB Bank -A	60788	57.848	1.34	565	951.63	963.75	931.50	6.91	298.68	104.91	9.07	
Golden Son -A	828500	55.901	1.29	10000	67.47	68.40	65.00	9.97	24.7	1.08	62.47	
Pubali Bank -A	780208	52.922	1.23	5000	67.83	69.30	65.00	10.00	19.14	4.21	16.11	

**Dhaka Stock Exchange**

Company	Market Cap. M. Tk.	% of Total	Average			Price Scale			BookV			
			Price	Chn. P Day	P Day	D Hi	D Lo	D Clo. Chn%				
Grameenphone-A	205,151	9.94	151.93	7.02	141.96	153.8	147.7	153.8	9.94	27.07	7.93	19.16
ICB -A	76,424	3.7	3,056.96	3.06	2966.28	3083	2972.25	3061	4.25	230	68.18	44.84
Square Pharma -A	58,640	2.84	2,989.19	3.40	2890.81	3017.25	2931	3017.25	4.99	765.68	38.36	21.60
National Bank -A	55,322	2.68	64.30	7.54	59.79	65.6	59.7	65.6	9.88	22.21	7.77	8.28
Titas Gas TDCLA	54,118	2.62	716.29	5.94	676.13	725.5	682	725.5	7.48	200.15	60.88	11.74
Islami Bank BD -A	44,642	2.16	602.20	5.16	572.66	612.75	571	612.25	7.41	262.88	45.92	13.11
UCBL -A	43,056	2.09	73.98	7.48	68.83	74.8	69.9	74.8	10	17.31	1.6	46.24
BATBCL -A	40,360	1.96	252.30									